



# MYD-JX8MX Development Board Overview





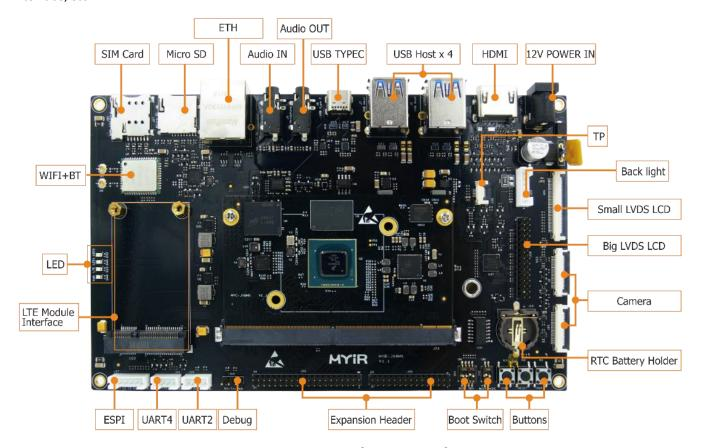
MYD-JX8MX Development Board

- ✓ MYC-JX8MX CPU Module as Controller Board
- ✓ NXP i.MX 8M Quad Application Processor based on 1.3 GHz Arm Cortex-A53 and 266MHz Cortex-M4 Cores
- ✓ 1GB / 2GB LPDDR4, 8GB eMMC Flash, 256Mbit QSPI Flash
- ✓ UARTs, 4 x USB 3.0 Host, 1 x USB 3.0 Host/Device, NVMe PCIe M.2 2280 SSD Interface, TF Card Slot
- ✓ Supports Gigabit Ethernet, WiFi/Bluetooth and 4G LTE Communications
- ✓ 2 x Camera Interfaces (4 lane MIPI CSI), HDMI, LVDS, MIPI-DSI, Audio Input/Output
- ✓ Supports Running Yocto Linux, Ubuntu Linux, Android



The <u>MYD-JX8MX development board</u> is using the i.MX 8M Quad processor which is among NXP i.MX 8M family (i.MX 8M Dual / 8M QuadLite / 8M Quad) of applications processors and includes a 1.3GHz quad Cortex-A53 core ARM Cortex-A53 plus a 266MHz Cortex-M4 core. The target applications scale from consumer home audio to industrial building automation and mobile computers requiring high-performance and low-power processors.

The MYD-JX8MX has a base board with installed MYC-JX8MX CPU Module through a 314-pin MXM 3.0 Expansion Connector. The MYC-JA8MX CPU Module is a highly-integrated SoM with the core components including i.MX 8M processor, 1GB or 2GB LPDDR4, 8GB eMMC Flash, 256Mbit QSPI Flash, Gigabit Ethernet PHY and ROHM PMIC. The base board has brought out rich peripherals through connectors and headers such as 4 x USB 3.0 Host ports and 1 x USB 3.0 Host/Device port, Gigabit Ethernet, MicroSD card slot, USB based Mini PCIe interface for 4G LTE Module, WiFi/Bluetooth, Audio In/Out, HDMI, 2 x MIPI-CSI, 2 x LVDS interfaces, NVMe PCIe M.2 2280 SSD Interface, etc.



MYD-JX8MX Development Board Top-view





MYD-JX8MX Development Board Bottom-view

The <u>MYD-JX8MX development board</u> is preloaded with Linux and provided with Linux and Android software package, documentations and delivered with necessary cable accessories for customer to easily start development as soon as getting it out-of-box. It would be a solid reference design for your development. MYIR offers <u>MY-CAM003 MIPI Camera Module</u> and LCD Modules as options for the board.

3/11

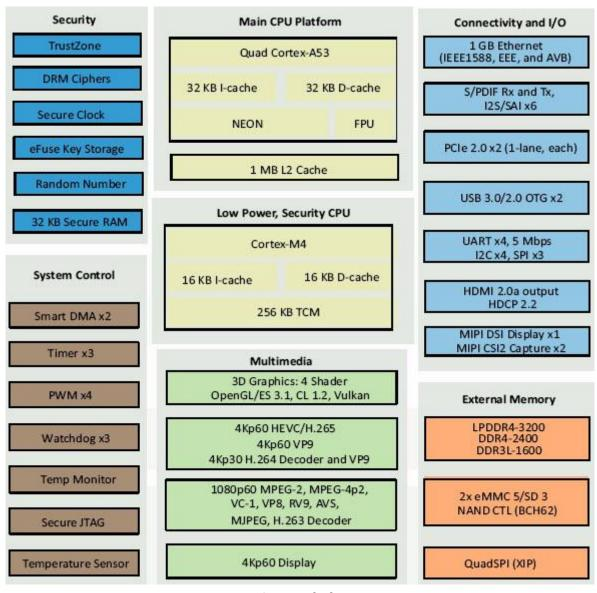




#### **Hardware Specification**

The <u>MYC-JX8MX CPU Module</u> on the MYD-JX8MX Development Board is using NXP's 17 x 17 mm, 0.65 mm pitch, FCBGA bare die package i.MX 8M Quad Application Processor (MIMX8MQ6CVAHZAB) which is based on 1.3GHz quad Arm Cortex-A53 and 266MHz Cortex-M4 cores.

The <u>i.MX 8M family</u> of applications processors (i.MX 8M Dual / 8M QuadLite / 8M Quad) represent NXP's latest market of connected streaming audio/video devices, scanning/imaging devices, and various devices requiring high-performance, low-power processors. The i.MX 8M processors feature advanced implementation of a dual/quad Arm® Cortex®-A53 core, which operates at speeds of up to 1.3 GHz. A general-purpose Cortex®-M4 core processor is for low-power processing. The DRAM controller supports 32-bit/16-bit LPDDR4, DDR4, and DDR3L memory. There are a number of other interfaces for connecting peripherals, such as WLAN, Bluetooth, GPS, displays, and camera sensors. The i.MX 8M Quad and i.MX 8M Dual processors have hardware acceleration for video playback up to 4K, and can drive the video outputs up to 60 fps. Although the i.MX 8M QuadLite processor does not have hardware acceleration for video decode, it allows for video playback with software decoders if needed.



i.MX 8M System Block Diagram






www.myirtech.com

The <u>MYD-JX8MX Development Board</u> is using <u>MYC-JX8MX CPU Module</u> as core controller board. It takes full features of i.MX 8M Quad processor and the main features are characterized as below:

#### **Mechanical Parameters**

- Dimensions: 180mm x 110mm (base board), 50mm x 82mm (CPU Module)
- PCB Layers: 6-layer design (base board), 10-layer design (CPU Module)
- Power supply: +12V/3A (base board), 5V/0.5A (CPU Module)
- Working temperature: -25~80 Celsius (WiFi/BT Module: 0~70 Celsius)

## The MYD-JX8MX Controller Board (MYC-JX8MX CPU Module)



MYC-JX8MX CPU Module (delivered with installed heatsink by default)

# Processor

 NXP i.MX 8M Quad Processor based on 1.3GHz Quad ARM Cortex-A53 and 266MHz Cortex-M4 cores (MIMX8MQ6CVAHZAB by default)

#### **Memory**

- 1GB / 2 GB LPDDR4 (supports up to 4GB LPDDR4)
- 8GB eMMC Flash (supports up to 64GB eMMC)
- 256Mbit QSPI Flash

#### **Peripherals and Signals Routed to Pins**

- One 10/100/1000M Ethernet PHY
- Power Management IC (ROHM BD71837MWV)
- 0.5mm pitch 314-pin MXM 3.0 Expansion Connector
  - $-1 \times 10/100/1000$ Mbps Ethernet
  - 3 x Serial ports
  - 3 x I2C, 2 x SPI, 4 x PWM
  - 3 x USB 3.0
  - 2 x PCIe
  - 6 x I2S / SAI
  - 2 x MIPI Camera Sensor Interface
  - 1 x JTAG
  - 1 x HDMI 2.0a output
  - Up to 108 GPIOs

Note: the peripheral signals brought out to the expansion interface are listed in maximum number. Some signals are reused. Please refer to the processor datasheet.



# The MYD-JX8MX Development Board Base Board

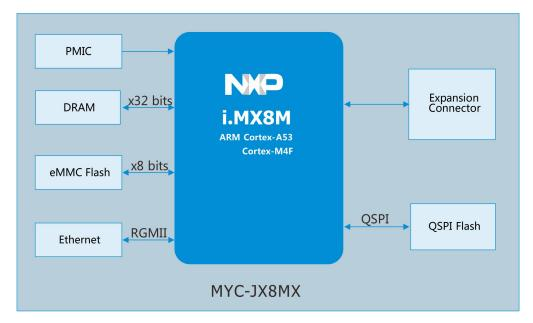


MYD-JX8MX Development Board Base Board

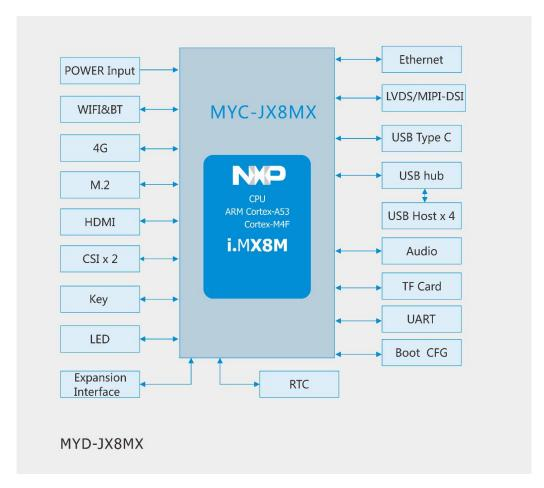
- Serial ports
  - Debug serial port (TTL)
  - 2 x Serial ports (TTL, UART2 and UART4)
- USB
  - 4 x USB3.0 Host ports (Type A)
  - 1 x USB3.0 Host/Device port (Type C)
  - 1 x Mini-PCIe interface (for 4G LTE Module)
- 1 x SIM card slot
- 1 x 10/100/1000 Mbps Ethernet interface (RJ45)
- WiFi/Bluetooth Module (complies with IEEE 802.11 a/b/g/n/ac 2x2 MIMO standard and supports Bluetooth V4.2+HS)
- 2 x external antenna connectors (one for WiFi and one for Bluetooth)
- 1 x NVMe PCIe M.2 2280 SSD Interface
- 1 x TF card slot
- 2 x MIPI-CSI Camera inputs (4-lane each, 24-pin FPC connector)
- 1 x MIPI-DSI Display Interface (supports display resolution up to 1920 x 1080 at 60 Hz)
- 1 x LVDS LCD interface (40-pin FPC connector)
- 1 x LVDS LCD interface (30-pin header connector)
- 1 x 6-pin capacitive touch screen interface
- 1 x 6-pin backlight interface
- 1 x HDMI 2.0a Display Interface (supports resolution up to 4096 x 2160 at 60 Hz)
- Audio Input/Output
- Battery backed RTC
- 3 x Buttons (one for RESET, one for ON/OFF and one for USER)
- 1 x 2.0mm 2\*20-pin male expansion header
- 1 x 2.0mm 2\*15-pin male expansion header







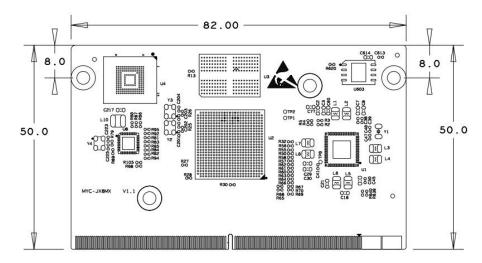
MYC-JX8MX CPU Module Function Block Diagram



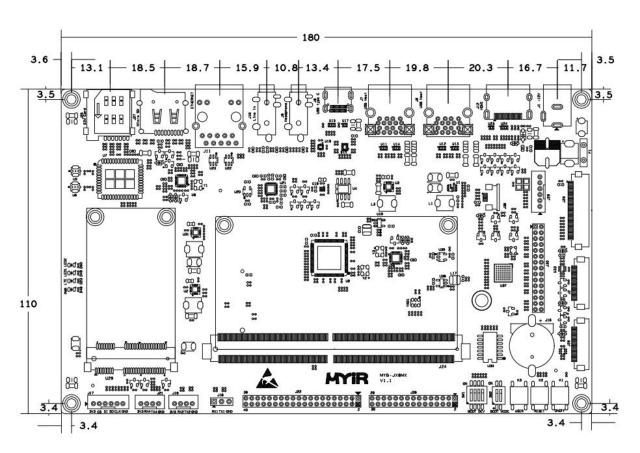
MYD-JX8MX Development Board Function Block Diagram



# **Dimension Charts**



MYC-JX8MX Dimensions Chart



MYD-JX8MX Dimensions Chart





### **Software Features**

The MYD-JX8MX supports running Yocto Linux, Ubuntu Linux, Android OS and is provided with software packages. Many peripheral drivers are in source code to help accelerate customers' designs. The software packages provided are characterized as following:

Item	Features	Description	Source Code
			Provided
Bootstrap program	U-boot	The primary bootstrap	YES
Linux kernel	Image	Based on NXP official 2019.04-4.19.35-1.1.0 version	YES
	PMIC	BD71873PMIC driver	YES
	USB Host	USB Host driver	YES
	USB OTG	USB OTG driver	YES
	I2C	I2C Bus driver	YES
	SPI	SPI Bus driver	YES
	Ethernet	10/100/1000M Ethernet driver	YES
	MMC	MMC/eMMC/TF card driver	YES
	HDMI	HDMI Display driver	YES
	LCD	MIPI-LVDS driver	YES
Drivers	PWM	PWM driver	YES
	RTC	RTC driver	YES
	IO	GPIO driver	YES
	Touch	Capacitive touch screen driver	YES
	Audio	WM8904 driver	YES
	Camera	0v5640 driver	YES
	WiFi & BT	6222B/QCA6174 driver	YES
	Watchdog	Watchdog driver	YES
	4G LTE Module	Supports Quectel's EC20 using USB driver	YES
	M.2	NVME driver	YES
File System	Yocto rootfs	Including QT5.12	YES
		Common file system for terminal	YES
Application	GPIO KEY	Key example	YES
Programs	GPIO LED	LED example	YES
	NET	TCP/IP Sokect C/S example	YES
	RTC	RTC example	YES
	UART	UART example	YES
	Audio	Audio example	YES
	LCD	LCD example	YES
	Camera	Dual camera display example	YES
Compiler Tool Chain	Cross compiler	Yocto GCC 8.3.0 Hardfloat	BINARY

Yocto Linux Software Features





Item	Features	Description	Source Code
			Provided
Bootstrap program	U-boot	The primary bootstrap	YES
Linux kernel	Image	Based on NXP official Android 9.0.0 version	YES
	PMIC	BD71873PMIC driver	YES
	USB Host	USB Host driver	YES
	USB OTG	USB OTG driver	YES
	I2C	I2C Bus driver	YES
	SPI	SPI Bus driver	YES
	Ethernet	10/100/1000M Ethernet driver	YES
	MMC	MMC/eMMC/TF card driver	YES
	HDMI	HDMI Display driver	YES
	LCD	MIPI-LVDS driver	YES
Drivers	PWM	PWM driver	YES
	RTC	RTC driver	YES
	IO	GPIO driver	YES
	Touch	Capacitive touch screen driver	YES
	Audio	WM8904 driver	YES
	Camera	Ov5640 driver	YES
	WiFi & BT	6222B/QCA6174 driver	YES
	Watchdog	Watchdog driver	YES
	4G LTE Module	Supports Quectel's EC20 using USB driver	YES
	M.2	NVME driver	YES
File System	Ramdisk	android ramdisk	YES
	GPIO KEY	Key example	YES
	GPIO LED	LED example	YES
	NET	TCP/IP Sokect C/S example	YES
	RTC	RTC example	YES
Application	UART	UART example	YES
Programs	Audio	Primary recorder apk based on Android	YES
	Camera	Primary camera apk based on Android	YES
	WiFi	Primary settings apk based on Android	YES
	ВТ	Primary settings apk based on Android	YES
	Video	Primary Cactus player based on Android	YES
Compiler Tool Chain	Cross compiler	4.9.x 20150123	BINARY

Android Software Features





Ubuntu Linux has changed file system based on Yocto Linux and remains uboot, kenrel, dtb, ko and firmware.

Features	Description	
Version	Ubuntu 18.04	
Desktop	Xfce4	
Wifi/bt/NET	Normal function, connman control	
4G	Unable to add connman, open manually	
CSI/USB camera	Normal function, need to co-operate with gstream	
Audio	Can switch output with HDMI	
LVDS	Support MYIR's 7-inch Display with 1024 x 600 pixels resolution	
Kernel	Support docker configuration	

Ubuntu Linux Software Features

#### **Order Information**

Product Item	Part No.	Packing List	
	MYD-JX8MQ6-8E1D-130-E	<ul><li>✓ One MYD-JX8MX Development Board</li><li>✓ One 12V/2A Power adapter</li><li>✓ One WiFi Antenna</li></ul>	
MYD-JX8MX Development Board	MYD-JX8MQ6-8E2D-130-E	<ul><li>✓ One 4G LTE Antenna</li><li>✓ One HDMI Cable</li><li>✓ One Quick Start Guide</li></ul>	
MYC-JX8MX CPU Module	MYC-JX8MQ6-8E1D-130-E	✓ One MYC-JX8MX CPU Module	
MTC-JAOMA CFO Module	MYC-JX8MQ6-8E2D-130-E		
MY-CAM003M Camera Module	MY-CAM003M	Add-on Options  ✓ MYC-JX8MX CPU Module	
MY-LVDS070C LCD Module	MY-LVDS070C	✓ MY-CAM003M Camera Module ✓ MY-LVDS070C 7-inch LCD Module	



# **MYIR Tech Limited**

Headquarter Address: Room 04, 6th Floor, Building No.2, Fada Road, Yunli Smart Park, Bantian, Longgang District, Shenzhen, Guangdong, China 518129

Factory Address: Room 201, Block C, Shengjianli Industrial Park, Dafu Industrial Zone, Guanlan, Longhua District, Shenzhen, 518110, China

Website: www.myirtech.com Email: sales@myirtech.com Tel: +86-755-22984836