

MYD-C8MMX Development Board

- MYC-C8MMX CPU Module as Controller Board
- > NXP i.MX 8M Mini Quad Application Processor based on 1.8 GHz Arm Cortex-A53 and 400MHz Cortex-M4 Cores
- > 2GB DDR4, 8GB eMMC Flash, 32MB QSPI Flash
- > UARTs, 2 x USB 2.0 Host, 1 x Micro USB Host/Device, NVMe PCIe M.2 2280 SSD Interface, Micro SD Card Slot
- Supports Gigabit Ethernet, WiFi/Bluetooth and 4G LTE Communications
- Camera Interface (MIPI-CSI), LVDS, MIPI-DSI, Audio Input/Output
- Supports Working Temperature Ranging from -40°C to 85°C
- Supports Running Yocto Linux, Ubuntu Linux, Android



Figure 1-1 MYD-C8MMX Development Board

The MYD-C8MMX Development Board consists a compact CPU Module MYC-C8MMX and a base board to provide a complete evaluation platform for NXP's i.MX 8M Mini application processors which feature up to four Arm Cortex-A53 cores running at up to 1.8 GHz, a 400 MHz Cortex-M4 for low-power real-time processing, 2D/3D GPU and independent hardware video encode and decode engines.

The CPU Module integrates an NXP i.MX 8M Mini Quad processor, DDR4, eMMC, QSPI Flash, Gigabit Ethernet PHY and ROHM PMIC. It is mounted on the MYD-C8MMX base board through two 0.8mm pitch 100-pin Board-to-Board Expansion Connectors. The base board has rich peripherals including 2 x USB 2.0 Host ports and 1 x Micro USB 2.0 Host/Device port, Gigabit Ethernet, MicroSD card slot, USB based Mini PCIe interface for 4G LTE Module, WiFi/Bluetooth, Audio In/Out, MIPI-CSI, 2 x LVDS interfaces, NVMe PCIe M.2 2280 SSD Interface, etc.

The <u>MYD-C8MMX Development Board</u> is ready to run Linux and Android OS. It has two variants to supports both commercial grade and industrial grade that may be used in any general purpose industrial and IoT applications. MYIR offers <u>MY-CAM003M MIPI Camera Module</u> and <u>MY-CAM002U USB Camera Module</u> as options for the board.




Figure 1-3 MYD-C8MMX Development Board Top-view




Figure 1-4 MYD-C8MMX Development Board Bottom-view



Hardware Specification

The MYC-C8MMX CPU Module on the MYD-C8MMX Development Board is using NXP's 14 x 14 mm, 0.5 mm pitch, FCBGA486 package i.MX 8M Mini Quad Application Processor (MIMX8MM6DVTLZAA / MIMX8MM6CVTKZAA) which is among the i.MX 8M Mini family and features as in below table.

Feature	MIMX8MM6CVTKZAA	MIMX8MM6DVTLZAA
Marketing Description	i.MX 8M Mini Quad	i.MX 8M Mini Quad
Core: Number of cores (SPEC)	4	4
Core Type	Arm Cortex-A53	Arm Cortex-A53
Operating Frequency [Max] (MHz)	1600	1800
Co Processor Type	Arm Cortex-M4F	Arm Cortex-M4F
Co Processor Frequency (MAX) (MHz)	400	400
External Memory Supported	DDR3L SDRAM, DDR4 SDRAM, ECC, LPDDR4 DRAM, NAND FLASH, NOR FLASH, QSPI	
L2 Cache (Max) (KB)	512	
Ethernet Type	1 Gbps + IEEE 1588 + AVB	
Serial Communication	3 x SPI, 4 x I²C, 4 x UART	
PCIe 2.0	1	
USB Controllers	2	
Video Decode Acceleration	HD1080p60, H.265, H.264, VP8, VP9	
Video Encode Acceleration	HD1080p60, H.264, VP8	
Display	1 x MIPI-DSI	
Camera	1 x MIPI-CSI	
GPU 2D / GPU 3D	1x shader, Vivante GC320, Vivante GCNanoUltra	
Audio Specific Modules	8-ch PDM input, SAI/I2S	
Junction Temperature (Min) (°C)	-40	0
Junction Temperature (Max) (°C)	105	95

Table 1-1 Features of i.MX 8M Mini Quad Application Processor



The i.MX 8M Mini family of applications processors (i.MX 8M Mini Quad/QuadLite, i.MX 8M Mini Dual/DualLite, i.MX8M Mini Solo/SoloLite) represent NXP's latest video and audio experience combining state-of-the-art media-specific features with high-performance processing while optimized for lowest power consumption. The i.MX 8M Mini family of processors feature advanced implementation of a quad Arm® Cortex®-A53 core, which operates at speeds of up to 1.8GHz. A general-purpose Cortex®-M4 400 MHz core processor is for low-power processing. The DRAM controller supports 32-bit/16-bit LPDDR4, DDR4, and DDR3L memory. A wide range of audio interfaces are available, including I2S, AC97, TDM, and S/PDIF. There are a number of other interfaces for connecting peripherals, such as USB, PCIe, and Ethernet. It is NXP's first embedded multicore applications processor built using advanced 14LPC FinFET process technology, providing more speed and improved power efficiency. With commercial and industrial level qualification and backed by NXP's product longevity program, the i.MX 8M Mini family may be used in any general purpose industrial and IoT application.

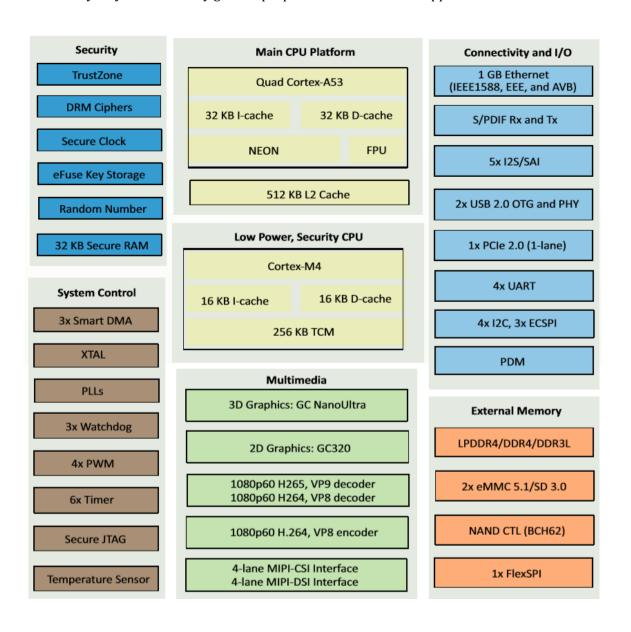


Figure 1-5 i.MX 8M Mini System Block Diagram



The <u>MYD-C8MMX Development Board</u> is using <u>MYC-C8MMX CPU Module</u> as core controller board. It takes full features of i.MX 8M Mini Quad processor and the main features are characterized as below:

Mechanical Parameters

- Dimensions: 140mm x 100mm (base board), 60mm x 49mm (CPU Module)
- PCB Layers: 4-layer design (base board), 8-layer design (CPU Module)
- Power supply: +12V/2A (base board), 5V/0.23A (CPU Module)
- Working temperature: 0~70 Celsius (commercial grade) or -40~85 Celsius (industrial grade)

The MYD-C8MMX Controller Board (MYC-C8MMX CPU Module)

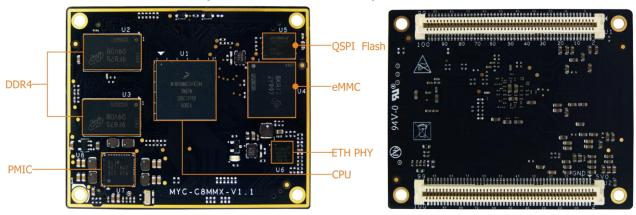


Figure 1-6 MYC-C8MMX CPU Module Top-view

Figure 1-7 MYC-C8MMX CPU Module Bottom-view

Processor

- NXP i.MX 8M Mini Processor
 - Up to 1.8GHz Quad-core ARM Cortex-A53 CPU
 - 400MHz Real-time ARM Cortex-M4 co-processor
 - Integrated 2D/3D GPU and 1080p VPU

Memory

- 2GB DDR4 (supports up to 4GB DDR4)
- 8GB eMMC Flash (supports up to 64GB)
- 32MB QSPI Flash

Peripherals and Signals Routed to Pins



- One 10/100/1000M Ethernet PHY
- Power Management IC (ROHM BD71847MWV)
- Two 0.8mm pitch 100-pin Board-to-Board Expansion Connectors
 - $-1 \times 10/100/1000$ Mbps Ethernet
 - 3 x Serial ports
 - 3 x I2C
 - 3 x SPI
 - 4 x PWM
 - 2 x USB 2.0
 - 1 x PCIe
 - 5 x I2S / SAI
 - 1 x MIPI-CSI



- 1 x MIPI-DSI
- Up to 103 GPIOs

Note: the peripheral signals brought out to the expansion interface are listed in maximum number. Some signals are reused. Please refer to the processor datasheet.

The MYD-C8MMX Development Board Base Board



Figure 1-8 MYD-C8MMX Development Board Base Board

- Serial ports
 - Debug serial port (TTL)
 - 2 x TTL serial ports (UART3, UART4)
- USB
 - 2 x USB2.0 Host ports
 - 1 x Micro USB Host/Device port
 - 1 x 4-pin 2.0mm pitch header connector
 - 1 x Mini-PCIe interface (for 4G LTE Module)
- 1 x SIM card slot
- $1 \times 10/100/1000$ Mbps Ethernet interface (RJ45)
- WiFi/Bluetooth Module (complies with IEEE 802.11 b/g/n and supports Bluetooth V4.1+HS)
- 1 x external antenna connector (for WiFi/Bluetooth)
- 1 x NVMe PCIe M.2 2280 SSD Interface
- 1 x TF card slot
- 1 x MIPI-CSI Camera interface (J11, 24-pin 0.5mm pitch FPC connector)
- 1 x MIPI-DSI Display Interface (J10, 30-pin 0.5mm pitch FPC connector)
- 1 x LVDS LCD interface (J6, 40-pin 0.5mm pitch FPC connector)
- 1 x LVDS LCD interface (J4, 30-pin 2.0mm pitch header connector)
- 1 x Capacitive touch screen interface (J12, 6-pin 0.5mm pitch FPC connector)
- 1 x Backlight interface (J5, 6-pin 2.0mm pitch header connector)
- Audio Input/Output
- Battery backed RTC
- 3 x Buttons (one for RESET, one for ON/OFF and one for USER)
- 1 x 2.0mm 2*15-pin male expansion header (J16)

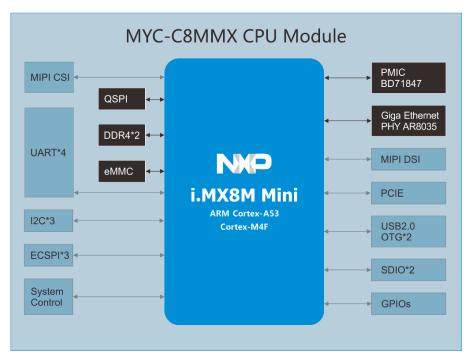


Figure 1-9 MYC-C8MMX CPU Module Function Block Diagram

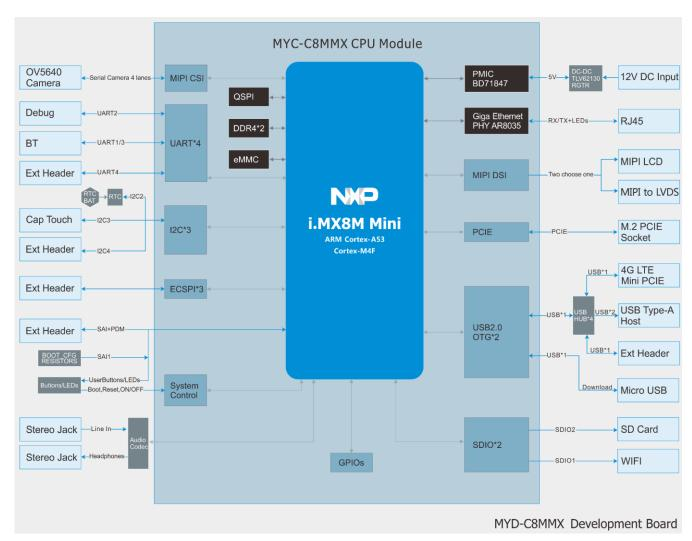


Figure 1-10 MYD-C8MMX Development Board Function Block Diagram

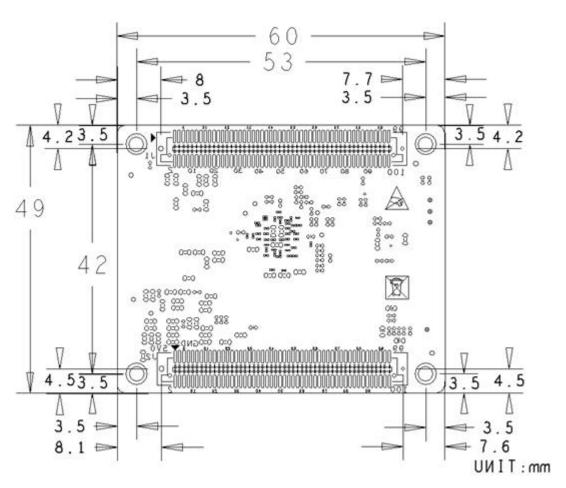


Figure 1-11 MYC-C8MMX Dimensions Chart

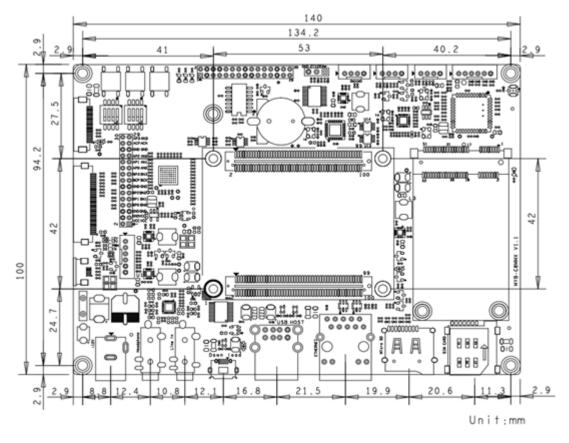


Figure 1-12 MYD-C8MMX Dimensions Chart



Software Features

The MYD-C8MMX supports running Linux Operation System, Android OS and is provided with software packages. Many peripheral drivers are in source code to help accelerate customers' designs. The software package provided is characterized as following:

Item	Features	Description	Source Code Provided
Bootstrap program	U-boot	The primary bootstrap based on U-boot 2019.04	YES
Linux kernel	Image	Based on Linux 5.4.3	YES
Liliux Kerner	PMIC	BD71847MWV PMIC driver	YES
	USB Host	USB Host driver	YES
	USB OTG	USB OTG driver	YES
	I2C	I2C Bus driver	YES
	SPI	SPI Bus driver	YES
	Ethernet	10/100/1000M Ethernet driver	YES
	MMC	MMC/eMMC/TF card driver	YES
	LCD	MIPI-LVDS driver	YES
Drivers	PWM	PWM driver	YES
	RTC	RTC driver	YES
	IO	GPIO driver	YES
	Touch	Capacitive touch screen driver	YES
	Audio	WM8904 driver	YES
	Camera	Ov5640 driver	YES
	WiFi & BT	AP6212 driver	YES
	Watchdog	Watchdog driver	YES
	4G LTE Module	Supports Quectel's EC20 using USB driver	YES
	M.2	NVME driver	YES
File System	Yocto rootfs	Yocto 3.0, including QT5.13.2	YES
		Common file system for terminal	YES
Application	GPIO KEY	Key example	YES
Programs	GPIO LED	LED example	YES
	NET	TCP/IP Sokect C/S example	YES
	RTC	RTC example	YES
	UART	UART example	YES
	Audio	Audio example	YES
	LCD	LCD example	YES
	Camera	Camera display example	YES
Compiler Tool Chain	Cross compiler	Yocto GCC 7.3.0 Hardfloat	BINARY

Table 1-2 Yocto Linux Software Features



Item	Features	Description	Source Code Provided
D. atataan and an	II la a a a	The section are her status	
Bootstrap program	U-boot	The primary bootstrap	YES
Linux kernel	Boot	Based on NXP official android_9.0.0_2.3.0 version	YES
	PMIC	BD71847MWV PMIC driver	YES
	USB Host	USB Host 2.0 driver	YES
	I2C	I2C Bus driver	YES
	SPI	SPI Bus driver	YES
	Ethernet	10/100/1000M Ethernet driver	YES
	MMC	MMC/eMMC/TF card driver	YES
	LVDS	LVDS driver	YES
	PWM	PWM driver	YES
Drivers	RTC	RTC driver	YES
	GPIO	GPIO driver	YES
	Audio	WM8904 driver	YES
	Camera	0v5640 driver	YES
	WiFi & BT	AP6212 driver	YES
	Watchdog	Watchdog driver	YES
	4G LTE Module	Supports Quectel's EC20 using USB driver	NO
	M.2	NVME driver	YES
File System	Android system	Based on Android 9	YES
Compiler Tool Chain	Cross compiler	Gcc version 4.9 x 20150123 (prerelease) (GCC)	YES

Table 1-3 Android Software Features



Item	Features	Description	Source Code Provided
Bootstrap program	U-boot	The primary bootstrap	YES
Linux kernel	Image	Based on NXP official imx_4.14.98_2.0.0_ga version	YES
	PMIC	BD71847MWV PMIC driver	YES
	USB Host	USB Host driver	YES
	USB OTG	USB OTG driver	YES
	I2C	I2C Bus driver	YES
	SPI	SPI Bus driver	YES
	Ethernet	10/100/1000M Ethernet driver	YES
	MMC	MMC/eMMC/TF card driver	YES
	LCD	MIPI-LVDS driver	YES
Drivers	PWM	PWM driver	YES
	RTC	RTC driver	YES
	IO	GPIO driver	YES
	Touch	Capacitive touch screen driver	YES
	Audio	WM8904 driver	YES
	Camera	Ov5640 driver	YES
	Watchdog	Watchdog driver	YES
	4G LTE Module	Supports Quectel's EC20 using USB driver	YES
	M.2	NVME driver	YES
File System	Ubuntu base	Ubuntu18.04 Rootfs	YES
Compiler Tool Chain	Cross compiler	Yocto GCC 7.3.0 Hardfloat	BINARY

Table 1-4 Ubuntu Linux Software Features



Order Information

Product Item	Part No.	Packing List
MYD-C8MMX Development Board	MYD-C8MMQ6-8E2D-180-C	One MYD-C8MMX Development BoardOne 12V/2A Power adapter
	MYD-C8MMQ6-8E2D-160-I	> One WiFi/Bluetooth Antenna > One 4G LTE Antenna
MYC-C8MMX CPU Module	MYC-C8MMQ6-8E2D-180-C	> One Quick Start Guide
	MYC-C8MMQ6-8E2D-160-I	Add-on Options
MY-CAM003M MIPI Camera Module	MY-CAM003M	 MYC-C8MMX CPU Module MY-CAM003M Camera Module MY-CAM002U Camera Module
MY-CAM002U USB Camera Module	MY-CAM002U	



MYIR Tech Limited

Room 04, 6th Floor, Building No.2, Fada Road, Yunli Smart Park, Bantian,

Longgang District, Shenzhen, Guangdong, China 518129

E-mail: sales@myirtech.com Phone: +86-755-22984836 Fax: +86-755-25532724

Website: http://www.myirtech.com